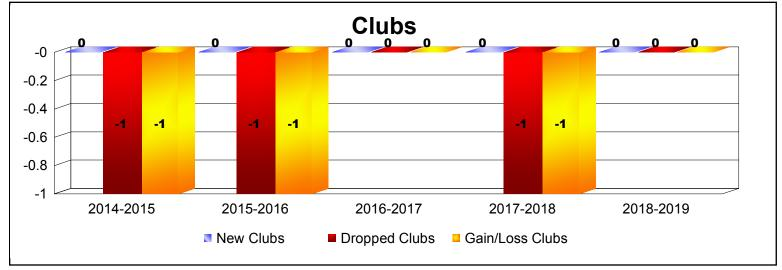
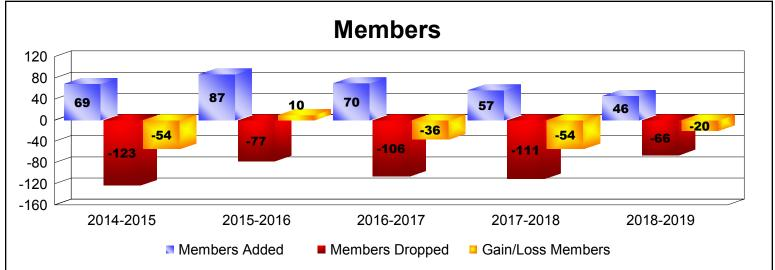
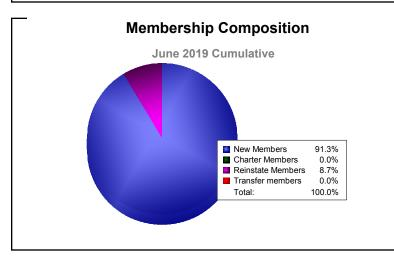
District 1 CS

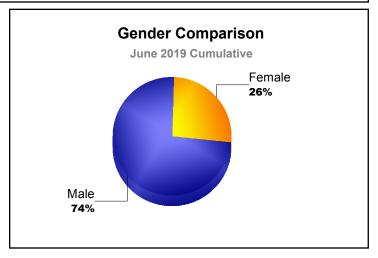
As of June 2019 Cumulative

Year	New Clubs	Dropped Clubs	Gain/ Loss Clubs	New Members	Charter Members	Reinstate Members	Transfer Members	Total Member Added	Total Members Dropped	Gain/ Loss Members
2014-2015	0	-1	-1	62	0	1	6	69	-123	-54
2015-2016	0	-1	-1	76	0	7	4	87	-77	10
2016-2017	0	0	0	52	0	17	1	70	-106	-36
2017-2018	0	-1	-1	53	0	4	0	57	-111	-54
2018-2019	0	0	0	42	0	4	0	46	-66	-20
Average	0	-1	-1	57	0	7	2	66	-97	-31









MBR0065 Page 1 of 1 10/3/2019 3:11:01PM